

# LUXURY MEETS THRILLING PERFORMANCE

Blending next-level luxury with innovative wakesurfing technology, the SLX® 260 Surf is crafted to offer elevated experiences for casual cruisers and thrill seekers alike. A Mercury Marine® propulsion system and intuitive user interface provide exceptional performance for watersports, while improved seating and easy-to-use amenities ensure comfort and fun on the water for everyone. Whether you enjoy carving waves or sharing carefree evenings with friends, the SLX 260 Surf shines in delivering the best of both worlds.



$$2024\,$$
 SLX 260 SURF



2024 SLX 260 SURF

Sea Ray L.

## STANDARD SPECIFICATIONS



STANDARD PROPULSION Mercury® MerCruiser® 6.2L MPI ECT Bravo Four S® with DTS (350 hp / 261 kW)



CRUISING SPEED 28-32 mph / 45-51 kph



WIDE OPEN THROTTLE (WOT) 44-46 mph / 71-74 kph



FUEL CAPACITY 75 gal / 284 L



BRIDGE CLEARANCE 8'3" / 2.51 m (tower up) 6'4" / 1.93 m (tower down)

127 mi / 204 km (cruising speed)

25'9" / 7.85 m without anchor

27'3" / 8.31 m with anchor

88 mi / 142 km (WOT)

LENGTH OVERALL

RANGE

BEAM

8'6" / 2.59 m



48" / 122 cm (sterndrive down) 34" / 86 cm (sterndrive up)



6,198 lb / 2,811 kg



DEADRISE 21°



WATER CAPACITY 14 gal / 53 L (requires Water System Bundle)

	HOLDII
	6 gal / 2
$\bigcirc$	Water S

NG TANK 23 L (requires System Bundle)



CAPACITY 12 people / 1,750 lb / 794 kg



1) Speed determined by GPS. Fuel consumption based on total usage by engines. MPG computed from MPH and GPH. Range based on 90% of total fuel capacity.

2) The performance data shown is valid only for the specific boat tested and the conditions that existed when the test was performed. Many factors may affect performance, including but not limited to, installation of certain options; vessel loading and trim; weather and sea conditions; and engine, propeller, and hull bottom conditions. Sea Ray makes no performance guarantees.

Sea Ray L

## AT A GLANCE



(c)

(D)

## WATERSPORTS TOWER

The electric watersports tower with an integrated Bimini top and surf tow points allows you to pull wakesurfers with ease.

## B DELUXE COCKPIT

The cockpit showcases an updated layout with deeper ergonomic seating for a smoother ride.

#### REIMAGINED WINDSHIELD

For a more enjoyable cruising experience, the windshield has been redesigned to be angled level with the horizon when the boat is planing.

## PORT-SIDE COMPARTMENT

The convenient port-side compartment can be used to store gear or upgraded to a head for uninterrupted boating.

### E PLUSH BOW SEATING

The bow offers lounge-style seating with foldable armrests. Choose the Comfort Bundle to add a teak table and filler cushion.

#### **F** BOW UPGRADES

13

F

With the Anchor Bundle, the bow can be enhanced with a stainless steel anchor, windlass, rope and chain.

E

 $(\mathbf{A})$ 

B

C

D

## AT A GLANCE



### INTUITIVE CONTROL

The helm is equipped with dual 9" Simrad® NSX® touchscreen displays and a sophisticated custom user interface that makes adjusting surf settings for any rider easy.

### B FUSION® AUDIO

Listen to music out on the water with premium sound from the Fusion® stereo or select the Entertainment Bundle for a Fusion® Premier audio system.

## C VERSATILE SUNPAD

The expanded sunpad presents an inviting place to relax. A compartment under the sunpad can be filled with drinks to become an integrated cooler or kept empty for dry storage.

## D OPTIMIZED STORAGE

Integrated storage optimized for space has been incorporated throughout the boat. A storage area under the sunpad is ideal for stowing floating water mats and inflatables.

### E SURF POWER

To create the ideal wake for wakesurfing, the boat is powered by a standard Mercury® MerCruiser® 6.2L MPI ECT sterndrive engine with a forward-facing Bravo Four S® drive and SmartCraft® Digital Throttle & Shift (DTS).


**C** 

E

**D** 




Sea Ray L.



Sea Ray L.

## COLORS & MATERIALS

### EXTERIOR COLOR SCHEMES



### VINYL UPHOLSTERY COLORS







Tan base with brown accents

Dune



Stone Gray base with dark gray accents

## C A N V A S



Sunbrella® Black

### BOW & COCKPIT FLOORING







SeaDek® – Moonrock



Infinity woven vinyl – Brown

Infinity woven vinyl - Gray

SeaDek<sup>®</sup> – Dune

### SWIM PLATFORM FLOORING





SeaDek<sup>®</sup> – Moonrock



# STANDARD FEATURES

### BOW & COCKPIT

- Cup holders, stainless steel (17)
- Floor liner, fiberglass
- Lighting, LED (courtesy)
- Outlets, 12V accessory (helm & transom) 2
- Outlets, USB dual port (5)

#### D O O R S

- Bow block-off door, fiberglass
- Hatch for bilge access, gas-assisted
- Transom door, fiberglass

#### SEATING

- Aft L-shaped bench seating with storage below
- Bow seating, U-shaped with foldable armrests & hinged cushions
- Cockpit social area with opposing seating & storage
- · Helm bucket seat with swivel, slider & flip-up bolster
- Port companion bucket seat with swivel, slider & flip-up bolster
- Sunpad

#### STORAGE

- Bow storage (under seating)
- Cooler storage (cockpit)
- Side panel tubs (cockpit)

## HULL & DECK

- Cleats, stainless steel through-bolted (8") 6
- Deck fill plate, stainless steel
- Drain plug
- Eyes, stainless steel (bow & stern)
- · Handrails, stainless steel (cockpit)
- Handrails, vinyl-wrapped stainless steel (bow & cockpit)
- Horn, built-in
- Light, removable (stern)
- Lights, navigation (stainless steel) integrated into deck
- Rub rail, PVC with stainless steel insert
- Ski tow eye, stainless steel (transom)
- Stringer system, fiberglass
- Swim platform with manual submersible step
- Thru-hull fittings, stainless steel
- Windshield, tempered tinted curved glass with walkthrough door & stainless steel header

#### STORAGE

- Anchor storage
- Glove box, lockable (port console door)
- Integrated cooler or dry storage, fiberglass with drain (under sunpad)
- Storage (transom walkway floor)
- Storage with lockable door (under port console)
- Transom storage for gear & inflatables with gas-assisted fiberglass lid (under sunpad)

## TOPS & CANVAS

• Watersports tower, electric with integrated Bimini top & side-mounted surf tow points

## TECHNICAL

#### ELECTRICAL

- Battery charger, 12V onboard (triple bank)
- Battery switches, remote
- Electrical system, 120V 60Hz
- Fuse block

#### FUSION® AUDIO SYSTEM

- AM/FM stereo (helm)
  - Bluetooth<sup>™</sup>
  - Digital Signal Processing (DSP)
  - Wi-Fi audio streaming with Apple AirPlay  $^{\rm \$}$  2
  - XS Series speakers (6.5") 2 pairs

#### HELM

- Digital Dash, dual (9")
- Active Trim control & monitoring
- Chartplotter with preloaded charts
   (North America only)
- CZone<sup>®</sup> digital switching
- Mercury Marine<sup>®</sup> SmartCraft<sup>®</sup> Connect
- Simrad<sup>®</sup> NSX<sup>®</sup> 9" touchscreen displays (2)
- Transducer with depth, water temperature & fishfinder
- Mercury Marine<sup>®</sup> SmartCraft<sup>®</sup> Digital Throttle & Shift (DTS)
- Active Trim speed-based automatic engine trim system with integrated GPS
- Engine start / stop
- Parallel start system with battery parallel
- Sea Ray customized surf interface powered by Mercury Marine<sup>®</sup> Smart Tow<sup>®</sup>
- Steering, power-assisted with tilt wheel
- Switch panel with illuminated weatherproof chrome switches
- Tilt & trim, power

## MECHANICAL

#### BILGE

- Bilge lighting, 12V
- Bilge pump, 1200 GPH 12V automatic (aft)
- Blower, 12V
- Insulated & gel-coated enclosure
- Oil filter, remote
- · Vents, integral with water management system

#### FUEL SYSTEM

- Evaporative emissions fuel system
- Fuel lines, USCG compliant
- Fuel tank with anti-siphon valve & electric sending unit

#### UNDERWATER GEAR

- Propellers, stainless steel
- Surf tabs, electric

#### WATER SYSTEM

 Ballast system, hard tank subfloor (center bow, port midship and starboard midship) – controlled by Sea Ray customized surf interface



# OPTIONS & ACCESSORIES

### BOW & COCKPIT

- Boarding ladder, stainless steel concealable four-step with hatch (bow)
- Flooring, Infinity Luxury Woven Vinyl™ (snap-in)
- Flooring, SeaDek® (glue-down)

### HULL & DECK

- Air compressor for water toys with dedicated storage
- PTM Watersports Premium ski mirror
- Windshield wiper (starboard)

## TOPS & CANVAS

- Mooring cover black
- Power Tower with automated extended sunshade
  - Bridge clearance (tower up): 9'5" / 2.87 m
  - Bridge clearance (tower down): 6'8" / 2.03 m
- Sunshade, manual with poles (bow seating)
- PTM wakeboard racks, edge-clamping threeposition swivel
- Wakeboard racks, three-position swivel

## TECHNICAL

#### ELECTRONICS

- 1st Mate<sup>™</sup> Marine Safety & Security System
- Fusion<sup>®</sup> tower speakers (only available with tower option & Entertainment Bundle)
  - Apollo<sup>™</sup> Series monoblock amplifier for subwoofer (2000W)
  - Signature Series can speakers (8.8") 2

## MECHANICAL

#### BILGE

 Fire suppression system, automatic with manual override

#### UNDERWATER GEAR

Propellers, high-altitude

#### WASTE SYSTEM

*Options require Water System Bundle.* 

- Gray water system
- Pump-out head with sink & holding tank
  VacuFlush<sup>®</sup> head with sink & holding tank

## TRAILERS

- Trailer, tandem-axle (galvanized)
- Brakes, tandem-axle free-backing hydraulic surge disc
- Bunks
- Tongue, swing-away with swivel tongue jack
- Trailer, tandem-axle (painted)
- Brakes, tandem-axle free-backing hydraulic surge disc
- Bunks
- Tongue, swing-away with swivel tongue jack

## INTERNATIONAL SYSTEMS

• CE certification

Some features and options may not be available when a boat is built for regions outside North America and/or has CE certification. Boats ordered with 220V 50Hz electrical systems will have the appropriate appliances in the corresponding voltage.

## BUNDLES

## ANCHOR BUNDLE

- Anchor, stainless steel
- Windlass with rope & chain

### COMFORT BUNDLE

- Filler cushion (bow)
- Table with dedicated storage, teak (bow)
- Table with dedicated storage, teak (cockpit)

## ENTERTAINMENT BUNDLE

#### ELECTRONICS

Inductive charging station

#### FUSION® PREMIER AUDIO SYSTEM UPGRADE

- Apollo<sup>™</sup> RA770 AM/FM stereo (helm)
- Apollo<sup>™</sup> Series amplifier, 8-channel (2400W)
- Bluetooth<sup>™</sup>
- Digital Signal Processing (DSP)
- NRX300 remote unit (transom)
- Signature Series speakers (7") 3 pairs
- Signature Series subwoofer (10")
- Wi-Fi audio streaming with Apple AirPlay® 2

## ESSENTIALS BUNDLE

- Cockpit & tonneau covers
- Fender clips, quick connect (6)
- Flagpole with base & U.S. flag
- Swim platform & port console storage flooring, SeaDek<sup>®</sup> (glue-down)

## LIGHTING BUNDLE

- LED RGB-W color-changing & white accent lighting package
  - · Lighting for bow & cockpit
  - Lighting for cup holders
  - Underwater thru-hull (2 lights)
- Lights, docking
- Sea Ray badge, illuminated (hull)
- Sea Ray logo light projected onto cockpit floor

### WATER SYSTEM BUNDLE

- Bow washdown
- Pullout sprayer (transom)
- Water pressure system with 12V pump & filtration

2024 SLX 260 SURF



## ANCHOR BUNDLE

Ensure your Sea Ray is secured wherever adventure takes you with factory-assembled features that make anchoring easy.


Stainless steel anchor

 $\triangleright$ 

100

0

0



 $\bigcirc$ 

Stor Ale

Sar

B F 6

U

Windlass with rope and chain



## COMFORT BUNDLE

Add a touch of luxury to your Sea Ray with stowable teak tables and a filler cushion that converts the bow into an expansive sunpad.



6

Bow filler cushion





Teak cockpit table

2024 SLX 260 SURF

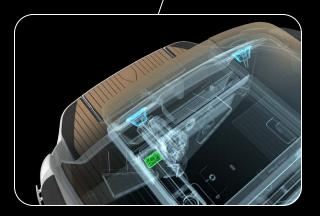


## ENTERTAINMENT BUNDLE

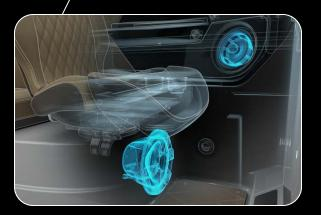
Keep the fun going all day long with an inductive charging station and the next level in marine audio entertainment from Fusion<sup>®</sup>.

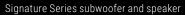



Fusion<sup>®</sup> Premier Audio system with Apollo<sup>™</sup> RA770 stereo and inductive charging station



NRX300 remote unit and Signature Series speakers

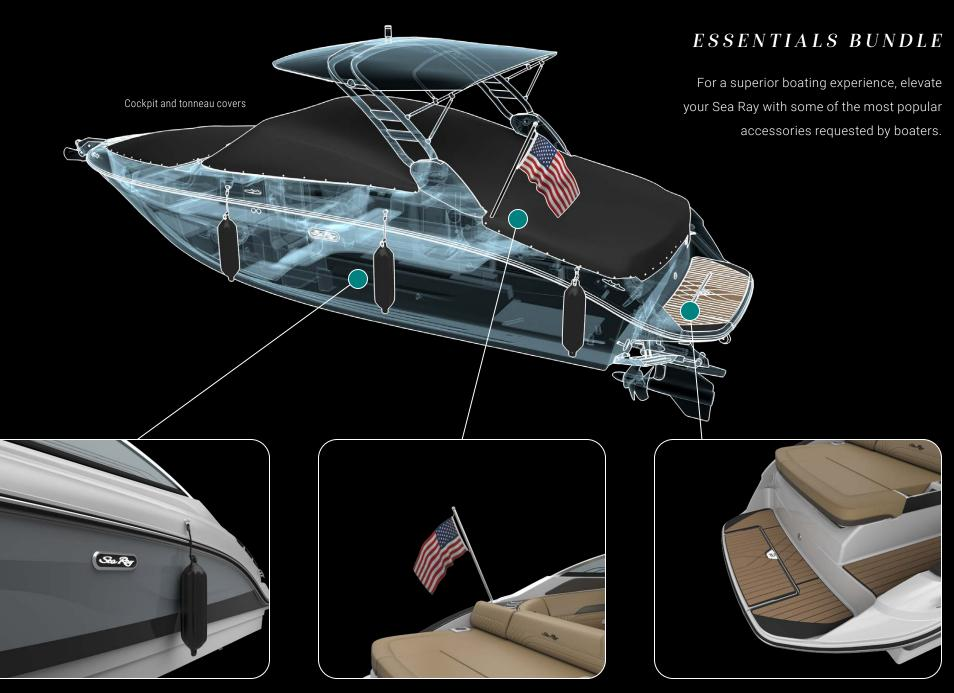






Signature Series bow speaker





Quick connect fender clips

Flagpole with base and U.S. flag

SeaDek<sup>®</sup> swim platform flooring



## LIGHTING BUNDLE

Transition from day to night during a sunset cruise or twilight excursion with illuminating features that enhance the ambience.



LED RGB-W color-changing and white accent lighting package



Sarter

Illuminated Sea Ray badge



Docking lights



## WATER SYSTEM BUNDLE

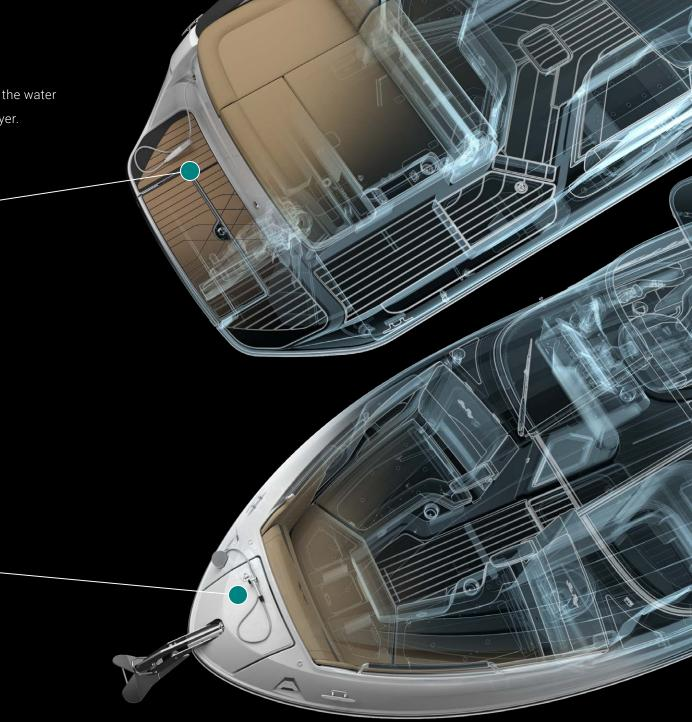
Rinse sand from your Sea Ray and gear while out on the water with a convenient bow washdown and transom sprayer.



Transom pullout sprayer



Bow washdown



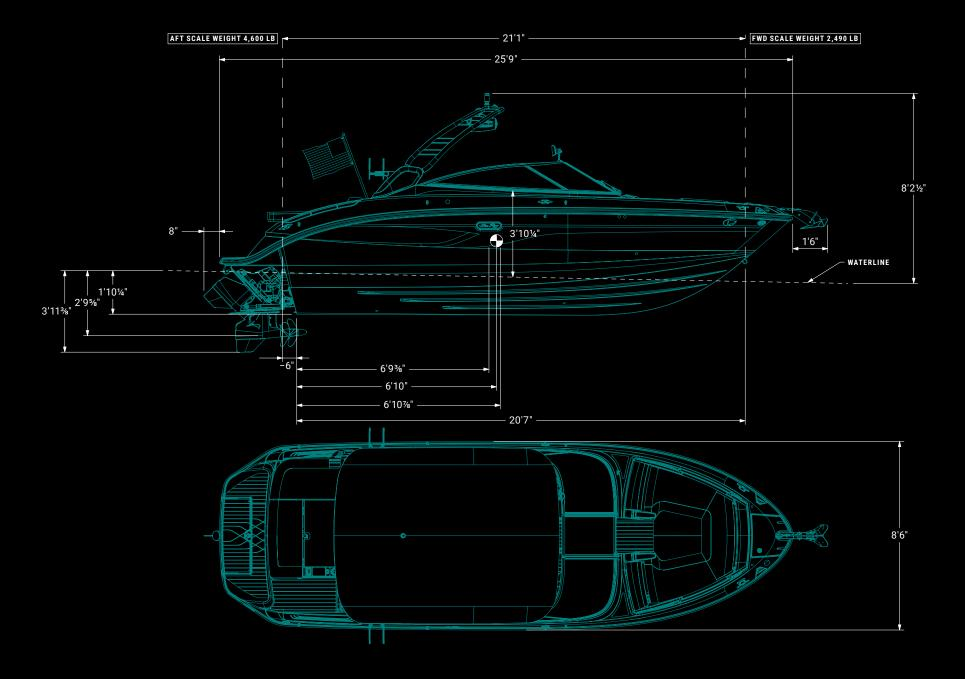
# LAYOUT



DECK / COCKPIT

$$2024\,$$
 SLX 260 SURF

## CENTER OF GRAVITY & TECHNICAL MEASUREMENTS





# AT SEA RAY, WE BELIEVE THAT RICHER MOMENTS ON THE WATER LEAD TO A RICHER LIFE. THAT'S WHY EVERYTHING WE DO IS DESIGNED TO MAKE EACH MOMENT EXCEPTIONAL.

12122023

© 2023 Sea Ray Boats | 800 South Gay Street, Suite 1500, Knoxville, TN 37929 | searay.com

Features, options and specifications are subject to change and may vary for different model years. Some accessories may not be available (a) as standard features or upgradeable options, or (b) when a boat is built for regions outside of North America and/or has CE certification. Confirm specifications and availability of features and options with an authorized Sea Ray dealer.

