


# EFFORTLESS ENJOYMENT

Don't miss the call of the water. Answer it with the incomparable SPX® 190 Outboard. Equipped with powerful propulsion from Mercury®, the SPX 190 Outboard is an athletically gifted performer that is simple to captain. It features a stylish exterior and a roomy interior equipped with inviting amenities to suit any lifestyle. The highly sociable cockpit invites conversation, and the versatile bow converts to a sunpad with an optional filler cushion. With the SPX 190 Outboard, precious memories made out on the water are more attainable than ever.





2024 SPX 190 OUTBOARD

# STANDARD SPECIFICATIONS



STANDARD PROPULSION

Mercury® 115 Pro XS® Outboard (115 hp / 86 kW) - black



FUEL CAPACITY 30 gal / 114 L



RANGE 148 mi / 238 km (cruising speed) 85 mi / 137 km (WOT)



LENGTH OVERALL 21'9" / 6.63 m with outboard



DRY WEIGHT 3,026 lb / 1,373 kg

BEAM

DRAFT

8'4" / 2.54 m

BRIDGE CLEARANCE

8'2" / 2.49 m with tower

3'8" / 1.12 m without tower

31" / 79 cm (outboard down)

19" / 48 cm (outboard up)



WATER READY WEIGHT 3,211 lb / 1,456 kg (fully optioned)

$\bigcirc$	DEADRISE
	19°

CAPACITY 10 people / 1,477 lb / 670 kg Maximum: 2,239 lb / 1,016 kg



1) Speed determined by GPS. Fuel consumption based on total usage by engines. MPG computed from MPH and GPH. Range based on 90% of total fuel capacity.

2) The performance data shown is valid only for the specific boat tested and the conditions that existed when the test was performed. Many factors may affect performance, including but not limited to, installation of certain options; vessel loading and trim; weather and sea conditions; and engine, propeller, and hull bottom conditions. Sea Ray makes no performance guarantees.


Sea Ray JE





2024 SPX 190 OUTBOARD

Sea Ray A.



2024 SPX 190 OUTBOARD

Sea Ray A.

# COLORS & MATERIALS

### EXTERIOR COLOR SCHEMES



#### VINYL UPHOLSTERY COLORS











Stone Gray base with black accents

# CANVAS



Sunbrella® Black

## **BOW & COCKPIT FLOORING**



Non-skid fiberglass (standard)

SeaDek<sup>®</sup> – Moonrock



Infinity woven vinyl – Brown

Infinity woven vinyl - Gray

### SWIM PLATFORM FLOORING







# BUILD YOUR BOAT

Click or scan the QR code to build your dream Sea Ray.

Non-skid fiberglass (standard)

SeaDek<sup>®</sup> – Dune

SeaDek<sup>®</sup> – Moonrock





# STANDARD FEATURES

#### HULL & DECK

- Anchor Storage
- Bow & Stern Eyes, Stainless Steel
- Cleats, Thru-Bolted 6" Stainless Steel (6)
- Deck Fuel Fill Plate, Stainless Steel
- Drain Plug, Brass-Threaded Garboard
- Light, Stern (All Around) Removable
- Lights, Navigation (Bow)
- Resin, High-Performance Vinylester
- Rub Rail, Black PVC with Vinyl Insert
- Ski Tow Pylon
- Stringer System, Fiberglass
- Swim Platform, Integral with Stainless Steel, Four-Step Swim Ladder
- Thru-Hull Fittings
- Windshield, Custom Five-Piece with Matte Black Frame, Tempered/Tinted Glass & Walk-Thru

# C O C K P I T

- Cooler Storage
- Cup Holders
- Dash, White with Color Matched Visor
- Floor, Finished Fiberglass
- Glove Box, Vinyl Wrapped & Lockable
- Grab Handles, Plastic
- Outlet, 12V Accessory
- Storage, Ski/Wakeboard with Matting & Gas-Assisted Fiberglass Lid
- Sunpad with Port Transom Walk-Thru
- Vinyl, Marine Grade with Mildew & UV Protection

#### SEATING

- Bow: Seats with Cushions & Storage Below, Port & Starboard Bolsters & Center Section Facing Aft
- Cockpit: Aft Bench Seat with Sunpad & Insulated Cooler
- Companion Seat: Bench Seat with Stowable
   Forward Seat Cushion & Removable Aft Bolster
- Helm: Bucket with Swivel and Slider & Flip-Up
  Bolster

# TECHNICAL

#### ELECTRICAL

- Battery On/Off Switch with Tray
- Fuse Block
- Wiring, Color-Coded with Chafe Protection

#### FUSION® AUDIO SYSTEM

- Apollo™ SRX400 AM/FM stereo
  - Bluetooth™
  - Digital Signal Processing (DSP)
  - + Wi-Fi audio streaming with Apple AirPlay  $^{\rm @}$  2
- XS Series speakers (6.5") 2 pairs

#### HELM

- Alarms, Engine Oil & Water (Audible)
- Horn
- Instrumentation, Custom Sea Ray<sup>®</sup> Diagnostics
  - Backlighting
  - Gauge, Fuel
  - Gauge, Oil Pressure
  - Lenses, Glass
  - Lighting, Low-Glare
  - Speedometer
  - Tachometer with LCD Hour Meter, Trim Gauge & Water Temperature Gauge
- Mercury Marine<sup>®</sup> VesselView<sup>®</sup> Mobile
- Shift & Throttle Lever with Trim Switch & Lanyard
   Stop Switch
- Steering, Hydraulic Tilt Wheel, Isotta
- Switch Panel with Weatherproof Lighted Chrome Toggle Switches
- Tilt & Trim, Power

# MECHANICAL

#### BILGE / ENGINE COMPARTMENT

- Bilge Pump, 1100 GPH 12V Automatic
- Gel-Coated Compartment

#### FUEL SYSTEM

- Evaporative Emissions Fuel System
- Fuel Lines, USCG Type A-1
- Fuel Tank with Mechanical Anti-Siphon Valve & Electric Sending Unit

#### UNDERWATER GEAR

• Propeller, Aluminum

# TRAILERS

- Single Axle, 3,400 lb Capacity Painted
- Bearing Protection
- Brakes, Single Axle Free-Backing Hydraulic Surge
   Disc
- Lights, Submersible LED
- Safety Chains
- Straps, Transom Tie-Down
- Tongue, Swing Away
- Tongue Jack, Swivel
- Winch Stand, Adjustable with Nylon Strap & Hook

Sen Rou Se

# OPTIONS & ACCESSORIES

### PROPULSION

 Mercury<sup>®</sup> 150 FourStroke Outboard (150 hp / 112 kW) – black

## UPHOLSTERY, INTERIOR, SEATING & FLOORING

- Portside Companion Bucket Seat (In Lieu of Standard Bench Seat)
- SeaDek Flooring Bow & Cockpit
- Snap-In Infinity Woven Vinyl Flooring Bow & Cockpit

# TOPS & CANVAS

- Bimini Top & Boot with Stainless Steel Ball & Socket Hardware
- Cockpit Cover with Tonneau Cover
- Mooring Cover
- Watersports Tower, Manual with Integrated Bimini Top – Black

# TRAILERS

- 3,400 lb Trailer Single Axle with Single Axle Disc Brakes (Galvanized)
- 5,000 lb Trailer Tandem Axle with Tandem Axle Disc Brakes (Painted)
- 5,000 lb Trailer Tandem Axle with Tandem Axle Disc Brakes (Galvanized)

## ADDITIONAL OPTIONS

- Battery On/Off Switch, Dual with Second Tray
- C E Option Group
- Depth FinderLivewell Option

BUNDLES

### ENTERTAINMENT BUNDLE

#### FUSION® PREMIER AUDIO SYSTEM UPGRADE

- Apollo™ SRX400 AM/FM stereo
- Apollo<sup>™</sup> Series amplifier, 4-channel (1200W)
- Bluetooth™
- Digital Signal Processing (DSP)
- Signature Series speakers (6.5") 2 pairs
- Signature Series subwoofer (10")
- Wi-Fi audio streaming with Apple AirPlay®

#### HELM

- Digital Dash (9")
  - Chartplotter with preloaded charts
     (North America only)
  - Mercury Marine® VesselView® Link
  - Simrad<sup>®</sup> GO9 9" touchscreen display
  - Transducer with depth, water temperature & fishfinder

#### LIGHTING

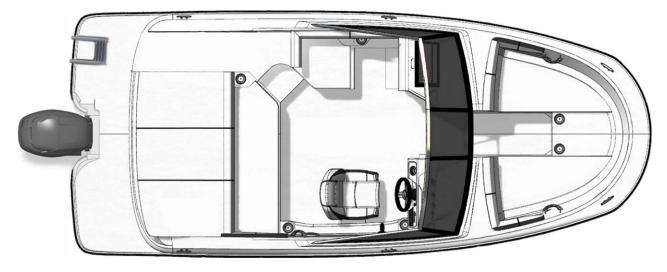
• Lighting package, LED - blue

## ESSENTIALS BUNDLE

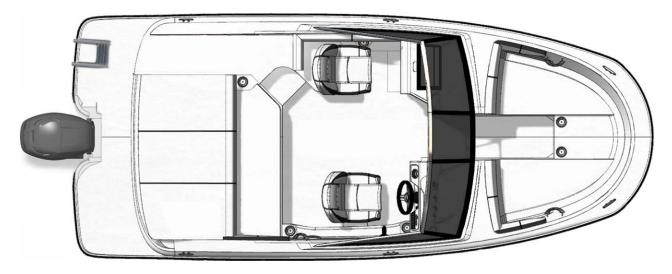
- Filler cushion (bow)
- Stainless steel component upgrade
- Cup holders
- Grab handles
- Latches
- Rub rail insert
- Swim platform flooring, SeaDek  $^{\scriptscriptstyle (\! 8\!)}$  (glue-down)
- Upholstery upgrade

Sea Roy SR

# LAYOUT



**DECK / COCKPIT** Standard port bench seat



**DECK / COCKPIT** Optional port bucket seat





# AT SEA RAY, WE BELIEVE THAT RICHER MOMENTS ON THE WATER LEAD TO A RICHER LIFE. THAT'S WHY EVERYTHING WE DO IS DESIGNED TO MAKE EACH MOMENT EXCEPTIONAL.

08242023

#### © 2023 Sea Ray Boats | 800 South Gay Street, Suite 1500, Knoxville, TN 37929 | searay.com

Features, options and specifications are subject to change and may vary for different model years. Some accessories may not be available (a) as standard features or upgradeable options, or (b) when a boat is built for regions outside of North America and/or has CE certification. Confirm specifications and availability of features and options with an authorized Sea Ray dealer.

