

# EFFORTLESS ENJOYMENT

Don't miss the call of the water.

Answer it with the incomparable
SPX® 190. Equipped with powerful
propulsion from Mercury®, the
SPX 190 is an athletically gifted
performer that is simple to captain.

It features a stylish exterior and a
roomy interior equipped with inviting
amenities to suit any lifestyle. The
highly sociable cockpit invites
conversation, and the versatile bow
converts to a sunpad with an optional
filler cushion. With the SPX 190,
precious memories made out on the
water are more attainable than ever.







## STANDARD SPECIFICATIONS



#### STANDARD PROPULSION

Mercury® MerCruiser® 4.5L MPI ECT Alpha One® (200 hp / 149 kW)



#### BEAM

8'4" / 2.54 m



#### BRIDGE CLEARANCE

3'9" / 1.14 m without tower 6'10" / 2.08 m with tower



#### DRAFT

35" / 89 cm (sterndrive down) 18" / 46 cm (sterndrive up)



#### CAPACITY

DEADRISE

19°

10 people / 1,550 lb / 703 kg Maximum: 1,650 lb / 748 kg

WATER READY WEIGHT

2,924 lb / 1,326 kg (fully optioned)



#### LENGTH OVERALL

79 mi / 127 km (WOT)

FUEL CAPACITY

29 gal / 110 L

RANGE

19'6" / 5.94 m



### DRY WEIGHT

2,739 lb / 1,242 kg



- 1) Speed determined by GPS. Fuel consumption based on total usage by engines. MPG computed from MPH and GPH. Range based on 90% of total fuel capacity.
- 2) The performance data shown is valid only for the specific boat tested and the conditions that existed when the test was performed. Many factors may affect performance, including but not limited to, installation of certain options; vessel loading and trim; weather and sea conditions; and engine, propeller, and hull bottom conditions. Sea Ray makes no performance guarantees.






















## COLORS & MATERIALS

#### **EXTERIOR COLOR SCHEMES**



#### VINYL UPHOLSTERY COLORS







Dune
Tan base with black accents



Stone
Gray base with black accents

#### CANVAS



Sunbrella® Black

## **BOW & COCKPIT FLOORING**



Non-skid fiberglass (standard)



SeaDek® - Dune



SeaDek® - Moonrock



Infinity woven vinyl – Brown




Infinity woven vinyl - Gray



## BUILD YOUR BOAT

Click or scan the QR code to build your dream Sea Ray.

## SWIM PLATFORM FLOORING



Non-skid fiberglass (standard)



SeaDek® - Dune



SeaDek® - Moonrock



# STANDARD FEATURES

#### **HULL & DECK**

- Anchor Storage
- · Bow & Stern Eyes, Stainless Steel
- Cleats, Thru-Bolted 6" Stainless Steel (6)
- · Deck Fuel Fill Plate. Stainless Steel
- · Drain Plug, Brass-Threaded Garboard
- · Light, Stern (All Around) Removable
- Lights, Navigation (Bow)
- · Resin, High-Performance Vinylester
- · Rub Rail, Black PVC with Vinyl Insert
- Ski Tow Eye, Stainless Steel
- · Stringer System, Fiberglass
- Swim Platform, Integral with Stainless Steel, Four-Step Swim Ladder
- Thru-Hull Fittings
- Vent System, Engine Compartment Integral
- Windshield, Custom Five-Piece with Matte Black Frame, Tempered/Tinted Glass & Walk-Thru

#### COCKPIT

- · Cooler Storage
- · Cup Holders
- · Dash, White with Color Matched Visor
- · Floor, Finished Fiberglass
- · Glove Box, Vinyl Wrapped & Lockable
- · Grab Handles, Plastic
- · Outlet, 12V Accessory
- Storage, Ski/Wakeboard with Matting & Gas-Assisted Fiberglass Lid
- · Sunpad with Port Transom Walk-Thru
- · Vinyl, Marine Grade with Mildew & UV Protection

#### SEATING

- Bow: Seats with Cushions & Storage Below, Port & Starboard Bolsters & Center Section Facing Aft
- Cockpit: Aft Bench Seat with Sunpad & Insulated Cooler
- Companion Seat: Bench Seat with Stowable Forward Seat Cushion & Removable Aft Bolster
- Helm: Bucket with Swivel and Slider & Flip-Up Bolster

#### TECHNICAL

#### ELECTRICAL

- · Battery On/Off Switch with Tray
- Fuse Block
- · Wiring, Color-Coded with Chafe Protection

#### FUSION® AUDIO SYSTEM

- Apollo™ SRX400 AM/FM stereo
- Bluetooth™
- Digital Signal Processing (DSP)
- · Wi-Fi audio streaming with Apple AirPlay® 2
- XS Series speakers (6.5") 2 pairs

#### HELM

- Alarms, Engine Oil & Water (Audible)
- Horn
- Instrumentation, Custom Sea Ray® Diagnostics
  - Backlighting
  - · Gauge, Fuel
  - · Gauge, Oil Pressure
  - · Lenses, Glass
  - · Lighting, Low-Glare
  - Speedometer
  - Tachometer with LCD Hour Meter, Trim Gauge & Water Temperature Gauge
- · Mercury Marine® VesselView® Mobile
- Shift & Throttle Lever with Trim Switch & Lanyard Stop Switch
- · Steering, Power-Assisted Tilt Wheel, Isotta
- Switch Panel with Weatherproof Lighted Chrome Toggle Switches
- Tilt & Trim, Power

#### MECHANICAL

#### BILGE / ENGINE COMPARTMENT

- Bilge Pump, 1100 GPH 12V Automatic
- · Blower, 12V Bilge
- Fire Extinguisher Discharge Port
- Insulated Engine Compartment

#### **FUEL SYSTEM**

- Evaporative Emissions Fuel System
- Fuel Lines, USCG Type A-1
- Fuel Tank with Mechanical Anti-Siphon Valve & Electric Sending Unit

#### UNDERWATER GEAR

· Propeller, Aluminum

#### TRAILERS

- Tandem Axle, 5,000 lb Capacity Painted
- · Bearing Protection
- Brakes, Single Axle Free-Backing Hydraulic Surge Disc
- Lights, Submersible LED
- · Safety Chains
- · Straps, Transom Tie-Down
- · Tongue, Swing Away
- · Tongue Jack, Swivel
- Winch Stand, Adjustable with Nylon Strap & Hook

# OPTIONS & ACCESSORIES

#### **PROPULSION**

- Mercury® MerCruiser® 4.5L MPI ECT\* Alpha One® (250 hp / 186 kW)
- \* Non-catalyzed engines available for select international markets. Consult your local dealer for availability.

# UPHOLSTERY, INTERIOR, SEATING & FLOORING

- Portside Companion Bucket Seat (In Lieu of Standard Bench Seat)
- SeaDek Flooring Bow & Cockpit
- Snap-In Infinity Woven Vinyl Flooring Bow & Cockpit

#### TOPS & CANVAS

- Bimini Top & Boot with Stainless Steel Ball & Socket Hardware
- · Cockpit Cover with Tonneau Cover
- · Mooring Cover
- Watersports Tower, Manual with Integrated Bimini Top – Black

#### TRAILERS

- 5,000 lb Trailer Tandem Axle with Single Axle Disc Brakes (Galvanized)
- 5,000 lb Trailer Tandem Axle with Tandem Axle Disc Brakes (Painted)
- 5,000 lb Trailer Tandem Axle with Tandem Axle Disc Brakes (Galvanized)

#### ADDITIONAL OPTIONS

- Battery On/Off Switch, Dual with Second Tray
- C E Option Group
- Depth Finder
- Fire Suppression System (FM200) Automatic
- · High Altitude Prop
- Swim Platform with Manual Submersible Swim Step

## BUNDLES

#### ENTERTAINMENT BUNDLE

#### FUSION® PREMIER AUDIO SYSTEM UPGRADE

- Apollo™ SRX400 AM/FM stereo
- Apollo™ Series amplifier, 4-channel (1200W)
- Bluetooth™
- Digital Signal Processing (DSP)
- Signature Series speakers (6.5") 2 pairs
- Signature Series subwoofer (10")
- Wi-Fi audio streaming with Apple AirPlay®

#### HELM

- · Digital Dash (9")
  - Chartplotter with preloaded charts (North America only)
  - Mercury Marine® VesselView® Link
  - · Simrad® GO9 9" touchscreen display
  - Transducer with depth, water temperature & fishfinder

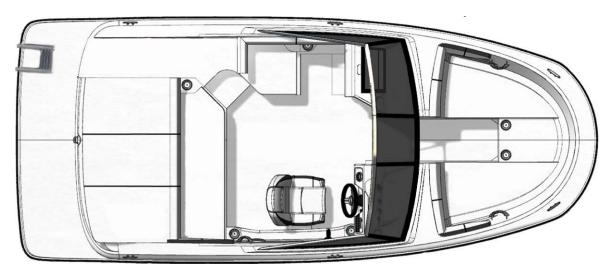
#### LIGHTING

Lighting package, LED – blue

#### ESSENTIALS BUNDLE

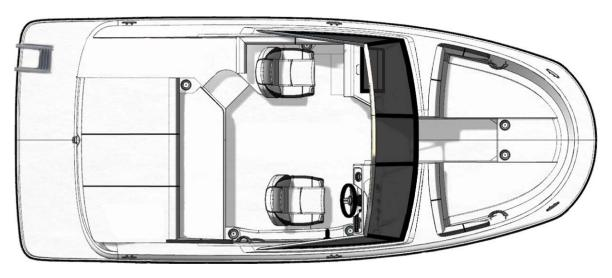
- · Filler cushion (bow)
- · Stainless steel component upgrade
  - Cup holders
  - · Grab handles
  - Latches
  - · Rub rail insert
- Swim platform flooring, SeaDek® (glue-down)
- · Upholstery upgrade

# LAYOUT



DECK / COCKPIT

Standard port bench seat



DECK / COCKPIT

Optional port bucket seat



