

DESIGNED TO BE NOTICED

The SPX® 210 Outboard delivers the ultimate in style, performance and fun. The vessel truly stands out, showcasing powerful propulsion and an extensive range of standard amenities. Sophisticated yet practical, it offers a reimagined self-bailing cockpit with roomier spaces, an intuitive helm that provides control at your fingertips, and features like a ski tow attachment and ski locker compartment that make watersports setup simple. From entertaining friends to wakeboarding the day away, the SPX 210 Outboard is ready to go wherever adventure leads.







STANDARD SPECIFICATIONS



STANDARD PROPULSION

Mercury® 150 FourStroke Outboard (150 hp / 112 kW) – black



CRUISING SPEED

23-25 mph / 37-40 kph



WIDE OPEN THROTTLE (WOT)

42-44 mph / 68-71 kph



FUEL CAPACITY

37 gal / 140 L



RANGE

135 mi / 217 km (cruising speed) 100 mi / 161 km (WOT)



LENGTH OVERALL

23'11" / 7.29 m with outboard



BEAM

8'6" / 2.59 m



BRIDGE CLEARANCE

4'10" / 1.47 m without tower 7'11" / 2.41 m with tower (optional)



DRAFT

31" / 79 cm (outboard down) 15" / 38 cm (outboard up)



CAPACITY

12 people / 1,660 lb / 753 kg Maximum: 2,034 lb / 923 kg



DRY WEIGHT

3,470 lb / 1,574 kg



WATER READY WEIGHT

4,138 lb / 1,877 kg (fully optioned)



DEADRISE

19°



- 1) Speed determined by GPS. Fuel consumption based on total usage by engines. MPG computed from MPH and GPH. Range based on 90% of total fuel capacity.
- 2) The performance data shown is valid only for the specific boat tested and the conditions that existed when the test was performed. Many factors may affect performance, including but not limited to, installation of certain options; vessel loading and trim; weather and sea conditions; and engine, propeller, and hull bottom conditions. Sea Ray makes no performance guarantees.



AT A GLANCE

A SELF-BAILING COCKPIT

For more enjoyable cruising, the boat is outfitted with drainage channeling to keep the cockpit dry and make cleanup easier.

B COCKPIT SEATING

Delivering maximum comfort, the cockpit showcases luxurious seating with a quilted upholstery pattern and L-shaped bench seating optimized for space.

C ELEVATED WINDSHIELD DESIGN

The cockpit has been enhanced with sophisticated yet practical details, such as a curved windshield designed for improved visibility.

D PORT COMPANION SEAT

The port companion seat features a convertible backrest that transforms it into an aft-facing lounger.

E VERSATILE BOW



AT A GLANCE

A CONFIDENT CONTROL

Presenting simplified captaining, the helm is equipped with a Digital Dash, including a 7" Simrad® NSX® touchscreen display and Mercury® SmartCraft® Connect for intuitive engine monitoring.

B FUSION® AUDIO

Set the mood for a wonderful day out on the waves with premium sound from the Fusion® stereo, or select the Entertainment Bundle for a Fusion® Premier audio system.

C SKI & WAKEBOARD STORAGE

The full-sized locker compartment in the cockpit floor stores skis, boards, life jackets and other items when not in use.

D PLUSH SUNPAD

The transom sunpad offers a backrest for more support when lounging in the sun or taking in the sights along the water.

OUTBOARD POWER























COLORS & MATERIALS

EXTERIOR COLOR SCHEMES





VINYL UPHOLSTERY COLORS





Dune (standard)
Tan base with black accents

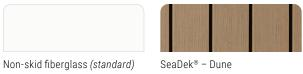
Stone Gray base with black accents

CANVAS



Sunbrella® Black

BOW & COCKPIT FLOORING









Infinity woven vinyl – Gray

SWIM PLATFORM FLOORING





STANDARD FEATURES

BOW & COCKPIT

- Cup holders, stainless steel (9)
- Floor liner, fiberglass
- Lighting, LED (courtesy)
- Outlet, 12V accessory (helm)
- Outlets, USB-A & USB-C dual port (3)
- · Self-bailing cockpit
- · Vinyl, marine grade with mildew & UV protection

DOORS

- · Hatch for bilge access, gas-assisted
- · Transom door, fiberglass

SEATING

- · Aft L-shaped bench seating with storage below
- Bow seating, U-shaped with removable cushions & storage below
- Cockpit social area with opposing seating & storage
- · Helm bucket seat with swivel, slider & flip-up bolster
- · Port companion seat with convertible backrest
- Sunpad

STORAGE

- Bow storage (under seating)
- Cooler storage (cockpit)
- Integrated cooler or dry storage, fiberglass with drain (under cockpit seating)
- · Side panel tubs (cockpit)
- Ski & wakeboard storage, gas-assisted (cockpit floor)

HULL & DECK

- Cleats, stainless steel through-bolted (6") 6
- · Deck fill plate, stainless steel
- Drain plug, brass-threaded (garboard)
- · Entry access (port & starboard)
- Eyes, stainless steel (bow & stern)
- · Handrails, stainless steel (bow & cockpit)
- Horn, built-in
- Light, removable (stern)
- · Lights, navigation (stainless steel)
- · Rub rail, PVC with stainless steel insert
- · Stringer system, fiberglass
- Swim platform, integral with concealed stainless steel four-step swim ladder & grab handle
- · Thru-hull fittings, stainless steel
- Windshield, tempered tinted curved glass with walkthrough door

STORAGE

- Anchor storage
- Glove box, lockable (port console door)
- · Storage (transom walkway floor)
- Transom storage for gear with gas-assisted fiberglass lid (under sunpad)

TECHNICAL

ELECTRICAL

- · Battery switch, single
- Fuse block

FUSION® AUDIO SYSTEM

- · AM/FM stereo (helm)
 - Bluetooth™
- Digital Signal Processing (DSP)
- · Wi-Fi audio streaming with Apple AirPlay® 2
- XS Series speakers (6.5") 2 pairs

HELM

- · Alarm, engine (oil & water)
- · Digital Dash (7")
 - Chartplotter with preloaded charts (North America only)
 - Mercury Marine® SmartCraft® Connect
 - Simrad® NSX® 7" touchscreen display
- Transducer with depth, water temperature & fishfinder
- Mercury Marine® throttle & shift
- · Steering, hydraulic with tilt wheel
- Switch panel with illuminated weatherproof chrome switches
- · Tilt & trim, power

MECHANICAL

BILGE

- Bilge pump, 1100 GPH 12V automatic (aft)
- Bilge storage (aft)
- · Vents, integral

FUEL SYSTEM

- · Evaporative emissions fuel system
- · Fuel lines, USCG compliant
- Fuel tank with anti-siphon valve & electric sending unit

UNDERWATER GEAR

· Propeller, aluminum

TRAILER

- Trailer, 5,000 lb capacity tandem-axle (painted)
 - Brakes, single-axle free-backing hydraulic surge disc
 - Tongue, swing-away with swivel tongue jack

OPTIONS & ACCESSORIES

PROPULSION

- Mercury® 200 FourStroke Outboard (200 hp / 149 kW) – black or white
 - Mercury Marine® SmartCraft® Digital Throttle & Shift (DTS)
 - Active Trim speed-based automatic engine trim system with integrated GPS
 - Engine start / stop
 - · Steering, power-assisted with tilt wheel

BOW & COCKPIT

- Flooring, Infinity Luxury Woven Vinyl™ (snap-in)
- Flooring, SeaDek® (glue-down)

HULL & DECK

· Ski tow pylon, removable

TOPS & CANVAS

- · Bimini top & boot with stainless steel ball & socket
- Mooring cover black
- Watersports tower, manual with integrated Bimini top

TECHNICAL

ELECTRICAL

· Battery switch, dual

TRAILERS

- Trailer, 5,000 lb capacity tandem-axle (galvanized)
 - Brakes, single-axle free-backing hydraulic surge disc
 - Tongue, swing-away with swivel tongue jack
- Trailer, 5,000 lb capacity tandem-axle (painted)
- Brakes, tandem-axle free-backing hydraulic surge disc
- Tongue, swing-away with swivel tongue jack
- Trailer, 5,000 lb capacity tandem-axle (galvanized)
- Brakes, tandem-axle free-backing hydraulic surge disc
- Tongue, swing-away with swivel tongue jack

BUNDLES

COMFORT BUNDLE

- · Bow block-off backrest
- Filler cushion (bow)

ENTERTAINMENT BUNDLE

FUSION® PREMIER AUDIO SYSTEM UPGRADE

- Apollo™ SRX400 AM/FM stereo (helm)
- Apollo™ Series amplifier, 5-channel (1600W)
- Bluetooth™
- Digital Signal Processing (DSP)
- Signature Series speakers (6.5") 2 pairs
- · Signature Series subwoofer (10")
- Wi-Fi audio streaming with Apple AirPlay® 2

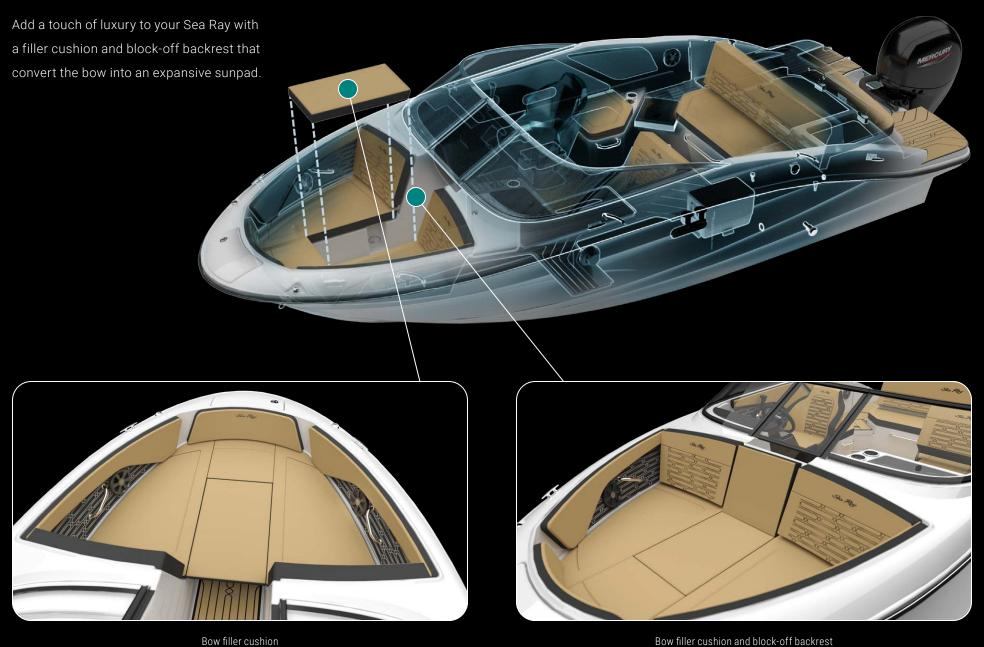
LIGHTING

· Lighting package, LED - blue

ESSENTIALS BUNDLE

- · Cockpit & tonneau covers
- Fender clips, quick connect (4)
- Swim platform flooring, SeaDek® (glue-down)

COMFORT BUNDLE



Bow filler cushion and block-off backrest


ENTERTAINMENT BUNDLE

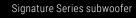
Elevate your experience on the water with the next level in marine audio entertainment from Fusion® and blue LED accent lighting.



Blue LED lighting package Signature Series speaker









Fusion® Premier Audio system with Apollo™ SRX400 stereo

ESSENTIALS BUNDLE

For a superior boating experience, elevate your Sea Ray with some of the most popular accessories requested by boaters.





Cockpit and tonneau covers

Quick connect fender clips



SeaDek® swim platform flooring

LAYOUT



DECK / COCKPIT



