

LIVE THE LEGACY

The Sundancer® 370 Outboard is the embodiment of elegance, athleticism and sophistication. Conversation flows naturally in multiple spaces throughout the boat, expertly crafted for comfort. Perfect for day trips or weekend stays, the stylish and expansive cabin is luxuriously appointed. In addition, the Sundancer 370 Outboard presents a multitude of next-generation technologies and upscale amenities that deliver an exceptional on-water experience. It's also available in a coupe model offering a hardtop with a full windshield and electrically actuated windows.







STANDARD SPECIFICATIONS



STANDARD PROPULSION

Triple Mercury® 300 Verado® V8 Outboards with Joystick Piloting & e-Steering (Tri-300 hp / 224 kW) – black



RANGE

175 mi / 282 km (cruising speed) 158 mi / 254 km (WOT)

39'9" / 12.12 m with outboards & anchor



DRAFT

DRY WEIGHT

21,008 lb / 9,529 kg

40" / 102 cm (outboards down) 29" / 74 cm (outboards up)



WATER CAPACITY 46 gal / 174 L

HOLDING TANK

30 gal / 114 L



WIDE OPEN THROTTLE (WOT) 50-52 mph / 80-84 kph



BEAM

12'0" / 3.66 m

LENGTH OVERALL



WATER READY WEIGHT

25,567 lb / 11,597 kg (fully optioned)



YACHT CERTIFIED



FUEL CAPACITY

CRUISING SPEED

33-35 mph / 53-56 kph

250 gal / 946 L



BRIDGE CLEARANCE

10'8" / 3.25 m without radar 12'4" / 3.76 m with radar



DEADRISE

20°



SLEEPS FOUR



- 1) Speed determined by GPS. Fuel consumption based on total usage by engines. MPG computed from MPH and GPH. Range based on 90% of total fuel capacity.
- 2) The performance data shown is valid only for the specific boat tested and the conditions that existed when the test was performed. Many factors may affect performance, including but not limited to, installation of certain options; vessel loading and trim; weather and sea conditions; and engine, propeller, and hull bottom conditions. Sea Ray makes no performance guarantees.



AT A GLANCE



AT A GLANCE

A INNOVATIVE TECHNOLOGY

Personalize your boat with a variety
of electronics upgrades including an
optional Simrad® HALO24 radar and
optional SiriusXM® Marine Weather
satellite receiver and antenna.

B DUAL DIGITAL DASH
The helm is equipped with a Digital
Dash for confident command
offering dual 16" Simrad® NSO evo3


touchscreen displays with Active Trim

control & monitoring.

With plenty of seating, the cockpit features a wet bar and teak port table. Options include a Kenyon grill, refrigerator and teak starboard table.

D THREE-POSITION TRANSOM SEAT

The convertible transom seat easily transitions from a hard-back surface to an aft-facing seat. Add an optional filler cushion to create an expansive sunpad.



LEGACY + LEGENDARY PROPULSION

TWIN MERCURY® 600 VERADO® 7.6L V12 OUTBOARD ENGINES ENGINEERED FOR EXCELLENCE

Experience the freedom to explore beyond the horizon with the unwavering strength and extraordinary range of twin 7.6L V12 600hp Verado outboard engines. The latest advancement in legendary propulsion from Mercury, the engines are available as an optional upgrade to the Sundancer® 370 Outboard. They feature an independently steerable gearcase and contra-rotating propellers to enhance handling and deliver seamless control. With the ability to operate for up to 200 hours between regular service, maintenance is minimized. Combined with Mercury's sophisticated Next Gen Digital Throttle & Shift (DTS) system, and unmatched sound-dampening technology, the 600hp Verado engines impress at every speed.

600HP


V12

7.6L

performance

power

displacement











COLORS & MATERIALS

EXTERIOR COLOR SCHEMES





HULL SIDE

Hull bottom available in Arctic White only



Available in Arctic White, Onyx Black or Horizon only



VINYL UPHOLSTERY COLORS



Ivory (standard)
White base with brown accents



Dune
Tan base with brown accents



Stone Gray base with dark gray accents

CANVAS




Sunbrella® Black

WET BAR



Corian® White Onyx

BOW & COCKPIT FLOORING



Non-skid fiberglass (standard)



SeaDek® - Dune



SeaDek® - Moonrock




Infinity woven vinyl - Brown



Infinity woven vinyl – Gray

SWIM PLATFORM FLOORING



Non-skid fiberglass (standard)



SeaDek® - Dune



SeaDek® - Moonrock



DRIFTWOOD PACKAGE

Standard





GALLEY CABINETS Driftwood



CABIN ACCENT VINYL Seaside Pebble



SHOWER FLOORING Limestone tile



HEAD BACKSPLASH Oyster Greige



GALLEY COUNTERTOP Corian® Bisque



CABIN ACCENT FABRIC R-Bond Linen



SHOWER BENCH Arctic White fiberglass



HEAD COUNTERTOP Corian® Bisque



Upgrade



Arbor





HEAD FLOORING Limestone tile

CABIN SEATING

R-Bond Linen

CABIN FLOORING

Titan Greige



GALLEY CABINETS



CABIN ACCENT VINYL Ultraleather® Beacon



ACCENT PILLOWS Coastal Sunset



HEAD FLOORING Bluetooth Charcoal tile



GALLEY COUNTERTOP





CABIN ACCENT FABRIC Chilewich Bamboo Smoke



DUVET & PILLOWS

Maldives Silver



HEAD BACKSPLASH

Bati Orient Black tile



CABIN FLOORING

Nordic Maple



CABIN SEATING Vista Metallic



SHOWER FLOORING & BENCH

Teak



HEAD COUNTERTOP Corian® Cosmos Prima



STANDARD FEATURES

BOW & COCKPIT

- · Cup holders, stainless steel (17)
- Floor liner, fiberglass
- Lighting, LED (courtesy)
- Outlets, 12V accessory (helm & transom) 2
- · Outlets, 120V GFCI
- Outlets, USB (11)
- Pullout sprayer (transom)
- Self-bailing cockpit
- · Table, teak (port cockpit)

DOORS

- · Bow walkthrough door, gas-assisted
- · Cabin entry door, sliding lockable
- Day hatch for bilge access, gas-assisted
- · Transom door, acrylic with stainless steel frame & hardware

SEATING

- · Aft L-shaped bench seating with storage below
- · Bow seating, C-shaped with foldable armrests
- Cockpit social area with opposing seating & storage
- · Helm bench seat with slider & flip-up bolster
- · Port companion bench seat with flip-up bolster
- · Sunpad (converts from transom wall with convertible backrest)

STORAGE

- Bow storage (under forward seating)
- · Side panel tubs with teak inlays, cup holders, USB chargers & speakers (bow & cockpit)

WET BAR

- Countertop, solid surface
- · Handrail, stainless steel
- Outlet, 120V GFCI
- · Sink, stainless steel with hot & cold faucet
- · Trash receptacle, pull-out

HULL & DECK

- Cleats, stainless steel through-bolted (10") 8
- Curtains (aft & side) with tonneau cover & canvas storage bag
- · Deck fill plates, stainless steel
- Entry access (port & starboard)
- Eyes, stainless steel (bow & stern)
- · Handrails, stainless steel (bow & cockpit)
- Hardtop, fiberglass
- · Horn, stainless steel
- · Hull windows, acrylic
- · Light, foldable (stern)
- · Lights, navigation (stainless steel) integrated into deck
- · Rub rail. PVC with stainless steel insert
- · Sea Ray badge, illuminated (hull)
- · Stringer system, fiberglass
- · Swim platform, integral with deck-mounted stainless steel four-step swim ladder, fiberglass lid & grab handle
- · Thru-hull fittings, stainless steel
- · Windlass with rope, chain & galvanized anchor
- · Windshield, tempered tinted curved glass with single forward pane
- Windshield washer system
- · Windshield wiper (starboard)

STORAGE

· Storage for dock lines, fenders & gear (transom wall)

CABIN

- Interior materials: Driftwood Package
- Lighting, LED (courtesy & accent)
- · Steps with aluminum frame & teak treads (cabin entry)

GALLEY

- · Countertop, solid surface
- · Microwave
- Outlet, 120V GFCI
- · Refrigerator, dual-voltage
- · Sink, stainless steel with faucet
- · Storage cabinets, upper
- · Trash receptacle, pull-out

HEAD

- Door, lockable with full-length mirror
- Exhaust vent. 12V
- · Flooring, tile
- · Full fiberglass enclosure
- · Lighting, LED (courtesy)
- · Medicine cabinet
- · Outlet, 120V GFCI
- · Shower with acrylic door, teak bench & teak floor
- · Sink, vessel with faucet
- · Toilet paper holder
- · Towel holder
- VacuFlush® head with holding tank
- · Vanity with solid surface countertop & storage
- · Window, ventilation

MID-BERTH

- · Carbon monoxide monitor
- · Outlet, 12V accessory
- Outlet, 120V GFCI
- · Outlets, USB (2)
- · Seating, U-shaped (converts into 82" x 52" sleeper for 2 with bedding)
- · Storage cabinets & lockers with shelves

SALON / V-BERTH

- · Carbon monoxide monitor
- Locker, hanging
- Outlet, 12V accessory
- · Outlet, 120V GFCI
- · Outlets, USB (2)
- · Seating, L-shaped (backrest converts into 88" x 72" sleeper for 2 with bedding)
- Shades, pleated (hull windows)
- TV. smart 32"

TECHNICAL

ELECTRICAL

- · Battery charger, 12V onboard
- · Battery switches, remote
- · Electrical system, 120V 60Hz
- Fuse block
- Generator, gas (7.5 kW)
- · Isolator, galvanic
- Main distribution panel, AC/DC with voltage & current meters
- · Shorepower, 120V 60A with 50' cord

FUSION® AUDIO SYSTEM

- Apollo™ RA770 AM/FM stereo (helm)
 - Apollo™ Series amplifier, 4-channel (1200W)
 - Bluetooth™
 - Digital Signal Processing (DSP)
 - SRX400 remote unit (cabin)
 - Wi-Fi audio streaming with Apple AirPlay® 2
 - XS Series speakers (6.5") 3 pairs

HELM

- · Alarm, high water
- Digital Dash, dual (16")
- · Active Trim control & monitoring
- · Chartplotter with preloaded charts (North America only)
- CZone® digital switching
- Mercury Marine® VesselView® Link
- MicroSD card readers for updating charts (2)
- OP50 remote control for displays
- Simrad® NSO evo3 (16") touchscreen displays (2)
- · Transducer with depth, water temperature & fishfinder
- Mercury Marine® Joystick Piloting for Outboards with e-Steering
- Mercury Marine® SmartCraft® Digital Throttle & Shift (DTS)
 - Active Trim speed-based automatic engine trim system with integrated GPS
 - · Engine start / stop
- Mercury Marine® VesselView® Mobile
- · Parallel start system with battery parallel
- Simrad® RS100 VHF radio
- Steering, power-assisted with Isotta Pachu tilt wheel
- · Switch panel with illuminated weatherproof stainless steel switches
- · Tilt & trim, power

MECHANICAL

AIR CONDITIONING & HEATING

 A/C & heating (cockpit: 16,000 BTU; cabin: 12,000 BTU)

BILGE

- Bilae liahtina. 12V
- · Bilge pump, 1100 GPH 12V automatic high-water (mid-ship)
- · Bilge pumps, 1700 GPH 12V automatic (aft)
- Bilge storage, finished (aft)
- · Blower, 12V
- · Fire suppression system, automatic with manual override
- Insulated & gel-coated enclosure
- · Sump box with automatic pump (mid-ship) for shower
- · Vents, integral

FUEL SYSTEM

- · Evaporative emissions fuel system
- · Fuel lines, USCG compliant
- Fuel tank with anti-siphon valve & electric sending unit

UNDERWATER GEAR

- · Propellers, stainless steel
- Variable Running Surface (trim tabs)

WASTE SYSTEM

- · Holding tank level indicator (main distribution panel)
- · Holding tank with dockside pump-out, 25 gal

WATER SYSTEM

- Bow washdown
- · Freshwater spigot
- · Shower, hot & cold (transom)
- · Water heater, 6 gal
- · Water inlet, dockside
- · Water pressure system with 12V pump & filtration
- · Water tank, 46 gal

OPTIONS & ACCESSORIES

PROPULSION

- Triple Mercury® 300 Verado® V8 Outboards with Joystick Piloting & e-Steering (Tri-300 hp / 224 kW) - white
- Twin Mercury® 600 Verado® 7.6L V12 Outboards with Joystick Piloting (T-600 hp / 447 kW) - black or white

BOW & COCKPIT

- Filler cushion (bow)
- Filler cushions (cockpit 2) - starboard teak table required
- Flooring, Infinity Luxury Woven Vinyl™ (snap-in)
- Flooring, SeaDek® (glue-down)
- Kenyon grill (wet bar)
- Refrigerator, dual-voltage (wet bar)
- · Table, teak (bow)
- · Table, teak (starboard cockpit)
- TV, smart 32" (cockpit)

HULL & DECK

- · Air compressor for water toys with dedicated storage
- · All-chain option for windlass
- · Anchor, stainless steel
- Coupe enclosure (adds 100 lb / 45.36 kg)
 - · Curtains (aft) with tonneau cover & canvas storage bag
 - · Windows, full (port & starboard) with electric opening vents
- Fender clips, quick connect (4)
- Flagpole with base & U.S. flag
- Swim platform flooring, SeaDek® (glue-down)
- · Windshield defroster (required with coupe enclosure)

TOPS & CANVAS

- Hardtop, fiberglass with forward glass & pop-up vent, aft glass, & opening panoramic skylight
- Sunshade, automated extended SureShade® for fiberglass hardtop (aft)
- Sunshade, manual with poles (bow seating)

CABIN

- Interior materials: Arbor Package
- · Ottoman/table, convertible
- Portlights, opening (mid-berth)

TECHNICAL

ELECTRICAL

- Electrical system, 220V 50Hz
- · Inverter, 12V

ELECTRONICS

- 1st Mate[™] Marine Safety & Security System
- Glomex TV antenna
- Seakeeper® 3 gyroscopic stabilizer
- · Simrad® HALO24 radar
- SiriusXM® Marine Weather satellite receiver & antenna (North America only; subscription required)
- SiriusXM® satellite receiver (North America only; subscription required)
- TV, smart 32" (mid-berth)

FUSION® PREMIER AUDIO SYSTEM UPGRADE

- Apollo™ RA770 AM/FM stereo (helm)
 - Apollo™ Series amplifier, 8-channel (2400W)
 - Apollo™ Series monoblock amplifier for subwoofer (2000W)
 - Bluetooth™
 - Digital Signal Processing (DSP)
 - ERX400 remote units (bow & transom) 2
 - Signature Series speakers (7") 3 pairs
 - Signature Series subwoofer (12")
 - · Signature Series tweeters 1 pair
 - Wi-Fi audio streaming with Apple AirPlay® 2
- Apollo™ SRX400 AM/FM stereo (salon/ V-berth)
 - Bluetooth™
 - Digital Signal Processing (DSP)
 - Signature Series speakers (6.5") 1 pair
 - Wi-Fi audio streaming with Apple AirPlay® 2
- Panel-Stereo, all-in-one AM/FM with Bluetooth™ (mid-berth)

HELM

 HS40 wireless handset for Simrad® RS100 VHF radio

LIGHTING

- · Key fob controller for battery switches & courtesy lighting
- · LED RGB-W color-changing & white accent lighting package
- Lighting for bow, cockpit, hardtop & hull side vents
- Underwater thru-hull (4 lights)
- · Lights, docking
- Spotlight, remote controlled

MECHANICAL

UNDERWATER GEAR

 Dynamic Running Surface[™] (trim tabs that automatically optimize running attitude & trim, delivering stability & performance)

WASTE SYSTEM

- Gray water system
- · Macerator with seacock interlock system

INTERNATIONAL SYSTEMS

CE certification

Some features and options may not be available when a boat is built for regions outside North America and/or has CE certification. Boats ordered with 220V 50Hz electrical systems will have the appropriate appliances in the corresponding voltage.



LAYOUTS







Sea Roy A.













